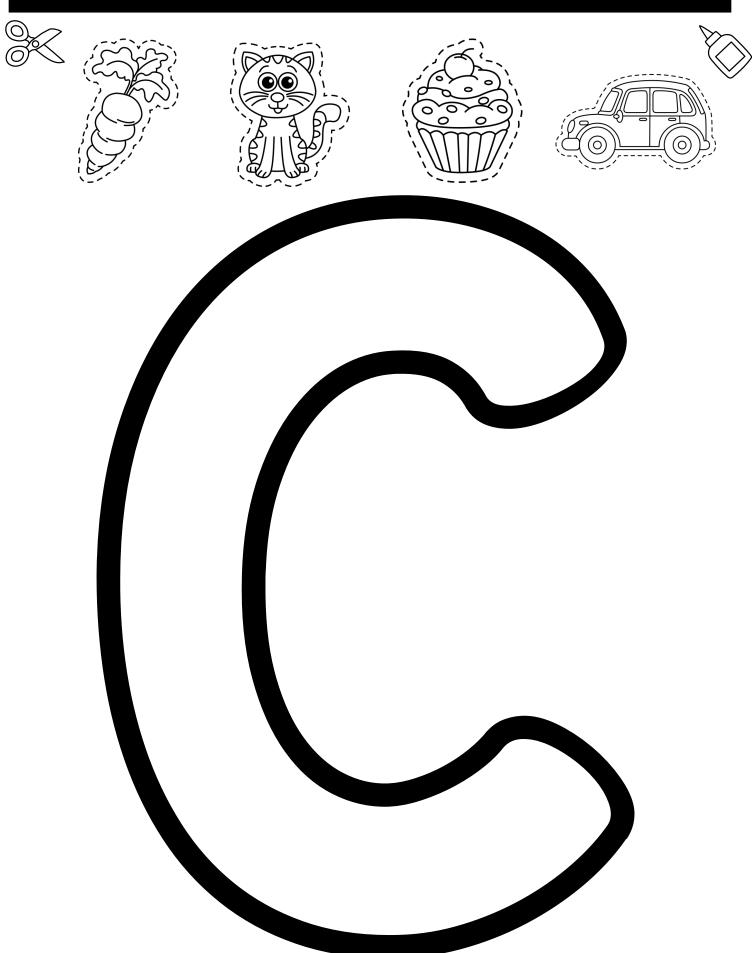



## **Directions:** Cut and paste the C images to the C. Paste the C in your notebook.









My Letter CC Book


#### Find the Letter

**Directions:** Cut out the book as one piece. Fold in half. Cut out cover piece. Glue to the front of the book.

Paste the back of the book to your notebook.

© Homeschool Share





Caterpillar creeping. Caterpillar crawl. Caterpillar climbing All along the wall.

Caterpillar spinning,
Caterpillar snug.
Caterpillar changing,
What have you become?

Cc Caterpillar



Poem by Beverly Qualbeim


#### **Letter Poems**

**Directions:** Paste the poems into your notebook.


Pat-a-cake, pat-a-cake, baker's man.
Bake me a cake as fast as you can
Pat it and prick it, and mark it with B,
Put it in the oven for


and me.





**Directions:** Use the C pictures in your notebook, as desired.






### **Look for Letters**

**Directions:** Cut book out as one piece. Fold in half. Let your student hunt for upper and lowercase letters in a magazine or newspaper.

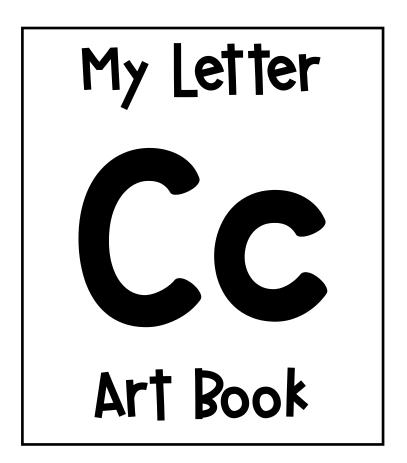
Cut out the letters and paste them in this book.

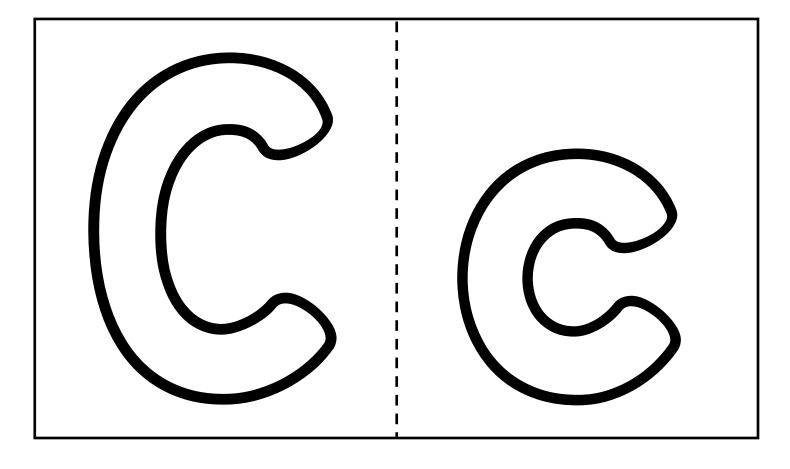


### Art Book

**Directions:** Decorate letters. Fold in half. Glue cover to the front of the book. Glue back of book to your notebook.

© Homeschool Share





#### Terms of Use

This product may be used for your own classroom or personal use. It may not be shared as a pdf file, on the web, or in any other way. It should not be recreated or duplicated. © www.homeschoolshare.com

# **Clipart and Font Credits**







BB Fonts KG Fonts